


# **MICE-US: Status and Plans**

# Daniel M. Kaplan



Transforming Lives. Inventing the Future. www.iit.edu

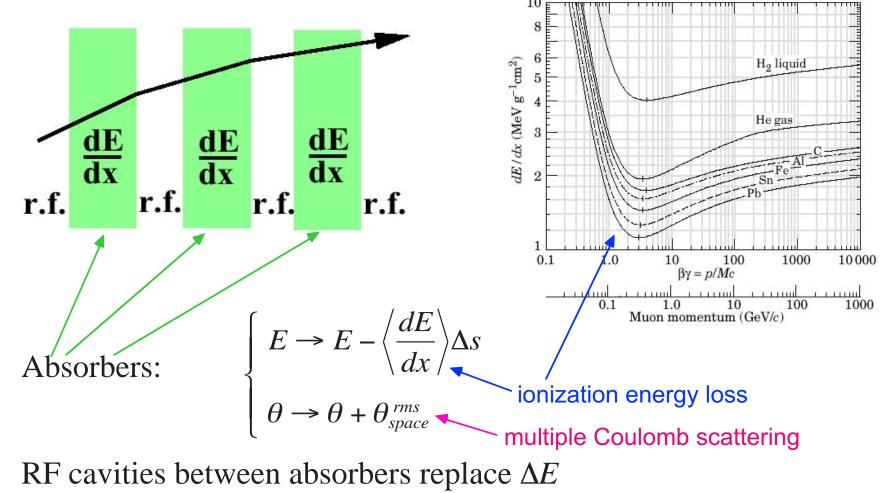


MUTAC Review Lawrence Berkeley National Laboratory April 25, 2005

## **Outline:**

- 1. MICE
- 2. US Contributions to MICE
- 3. Funding
- 4. Summary

# **Ionization Cooling: Background**

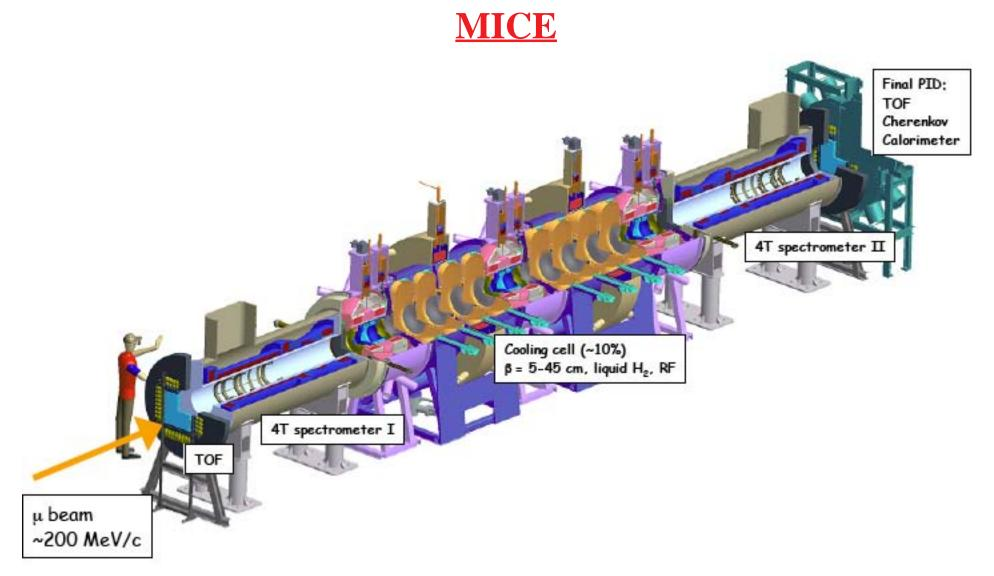


- RF cavities between absorbers replace  $\Delta E$
- Net effect: reduction in  $p_{\perp}$  w.r.t.  $p_{\parallel}$ , i.e., transverse cooling

**Note:** The **physics** is not in doubt

 $\Rightarrow$  in principle, ionization cooling **has** to work!

... but in practice it is subtle and complicated so a test is important



#### **Goals of MICE:**

- to show that it is possible to design, engineer and build a section of cooling channel capable of giving the desired performance for a Neutrino Factory;
- to place it in a muon beam and measure its performance in a variety of modes of operation and beam conditions.

# **Current Status:**

#### 24 Oct '03: MICE approved!

• CCLRC (letter from John Wood, Chief Exec., Council for the Central Laboratory of the Research Councils)

"...accepts the strong endorsement of the proposal by the Astbury panel and consequently considers the proposal to have full scientific approval."

"...approves the project subject to satisfactory passage through Gateway."

#### 20-21 Dec '04: Gateway 2/3 Review (prerequisite to funding - passed)

#### 21 Mar '05: MICE (Phase 1) funded!

• UK Science and Innovation Minister, Lord Sainsbury:

"It is a testament to the UK's world class science and facilities that leading experimental physicists from across the globe have supported conducting a project of this calibre in the UK. The Government's investment in this experiment will provide a unique showcase of UK scientific and engineering technology..."

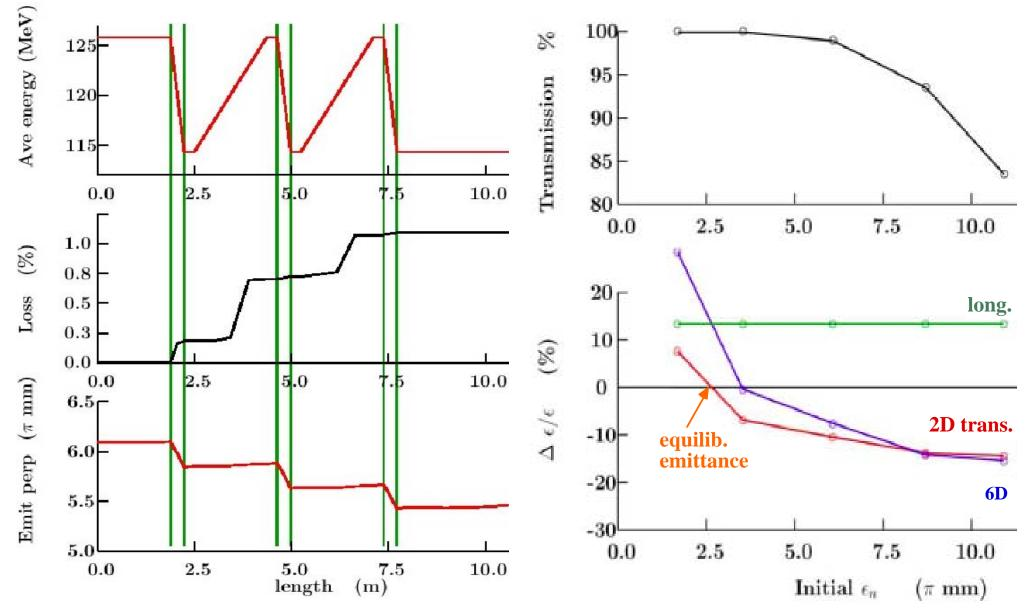
• £9.7M UK funds released ≈April '05

# **US Contributions to MICE:**

- Muon Collaboration developing cooling-cell components to be tested in MICE, including
  - high-gradient 201-MHz RF cavities
  - LH<sub>2</sub> absorbers
- Within MICE, US collaborators responsible for
  - cooling-cell concepts and simulation (Palmer/Fernow/Gallardo, BNL)
  - beamline simulations (T. Roberts, Muons, Inc.)
  - software development and simulation (Y. Torun, IIT)
  - RFCC cooling-cell modules (LBNL)
  - thin windows for LH<sub>2</sub> absorbers (Cummings et al., NIU/IIT/FNAL/UMiss/Oxford)
  - upstream Cherenkov counter for incoming-muon ID (UMiss)
  - VLPC readout & fiber prep for SciFi trackers (FNAL/IIT/UCLA/UCR)
  - oversight & leadership (Zisman/Bross/Kaplan/Torun)
- Additional responsibilities we have taken on:
  - spectrometer solenoids (so far not funded by Italy, 1st one needed on "Day 1")
  - RF power (2 surplus supplies contributed by LBNL)

### **<u>Performance Simulation (nominal SFOFO mode):</u>**

(BNL ICOOL simulation)

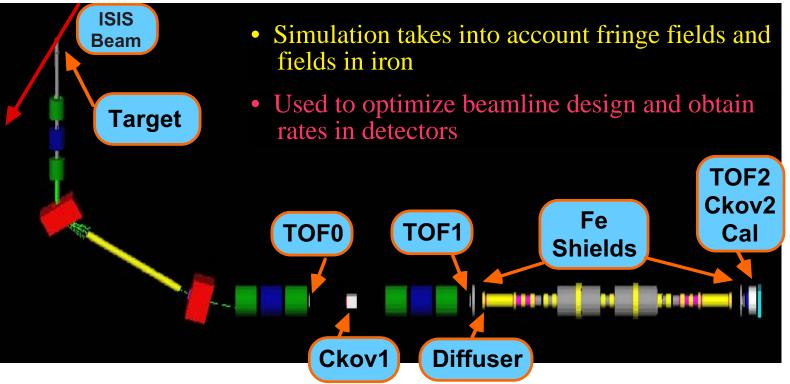


→ ≈10% transverse emittance reduction, measurable to 0.1% (abs.) given precise spectrometer, clean beam, and efficient, redundant particle ID

### **Beamline Simulation**

(T. Roberts, Muons, Inc.)

• While at IIT, T. Roberts developed "g4beamline" to simulate MICE beam:



• Optimized beam rates per "target-in" ms (occuring once per s):

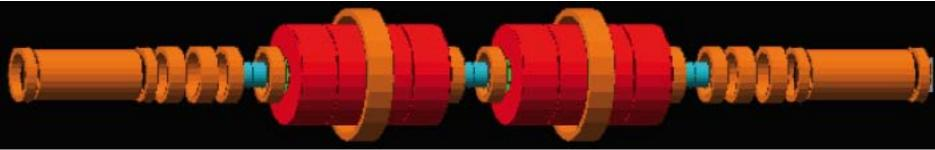
Description	LAHET	Geant4	MARS
1mm x 100mm, 10m from target			33,400
TOF0	2355	2693	2834
TOF1	462	529	557
Tracker1	422	482	507
Tracker2	284	324	342
TOF2	281	321	338
Good µ⁺	277	316	333

# **G4MICE Experiment Simulation**


(IIT / BNL / Geneva / ICL / UCR et al.)

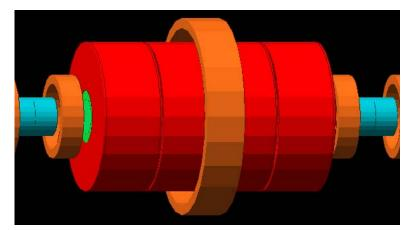
• Under development by international team under leadership of Y. Torun

Screen shot of the magnetic lattice:



View with the solenoid removed showing scintillating-fiber tracking stations:







Cooling 1/2-cell: two absorbers (blue), three coils (brown), two focusing and one coupling, and four rf cavities (red)

- Geant 4 simulation generates hits on detectors taking all relevant physics processes into account
- Used to study effectiveness of PID, systematics of emittance reconstruction, etc.



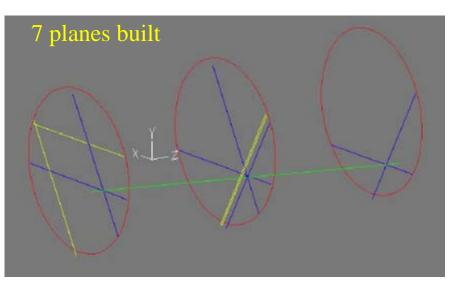
#### Assembly of 3-station SciFi prototype



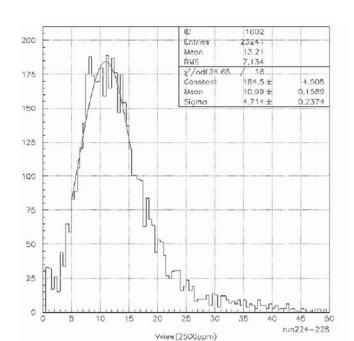


Mounted in D0 cosmic test stand

trigger scintillators



"Typical" event

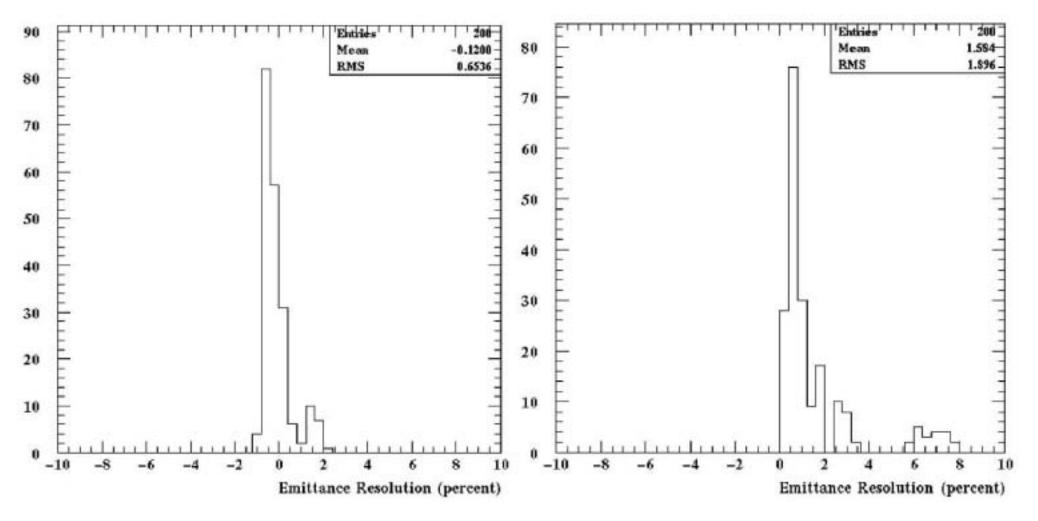


Pulse-height spectrum (mean ≈ 11 p.e.)

## **Tracker Performance Simulation:**

(C. Rogers, ICL G4MICE simulation)

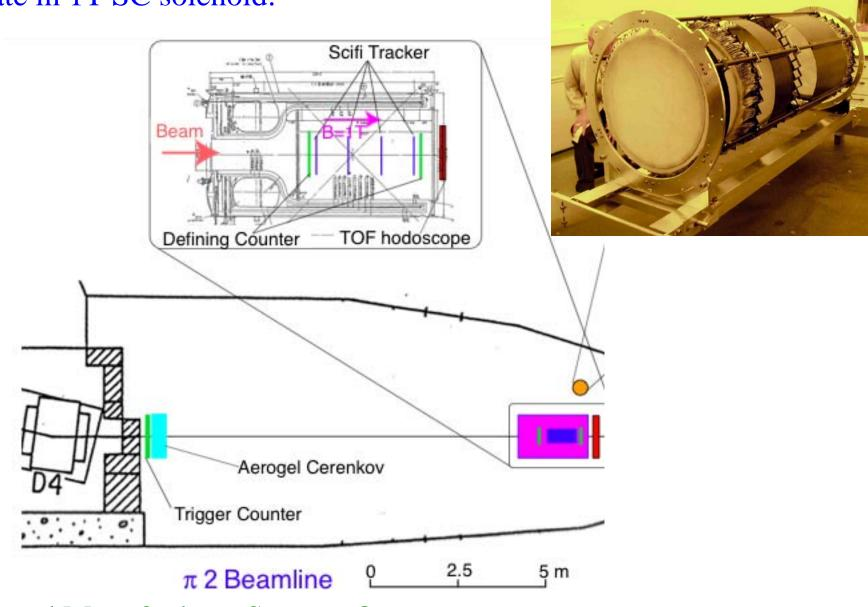
• Correctable ~1% bias due to scattering in detectors:



- Key physics goal of NSF MRI proposal:
  - demonstrate bias correction to <10% of itself, as needed for 0.1% emittance measurement
  - requires 2 spectrometers

#### SciFi Tracker Test at KEK (KEK / UK / FNAL / IIT / UCR / Osaka)

• Assembling 4-station prototype to operate in 1T SC solenoid:



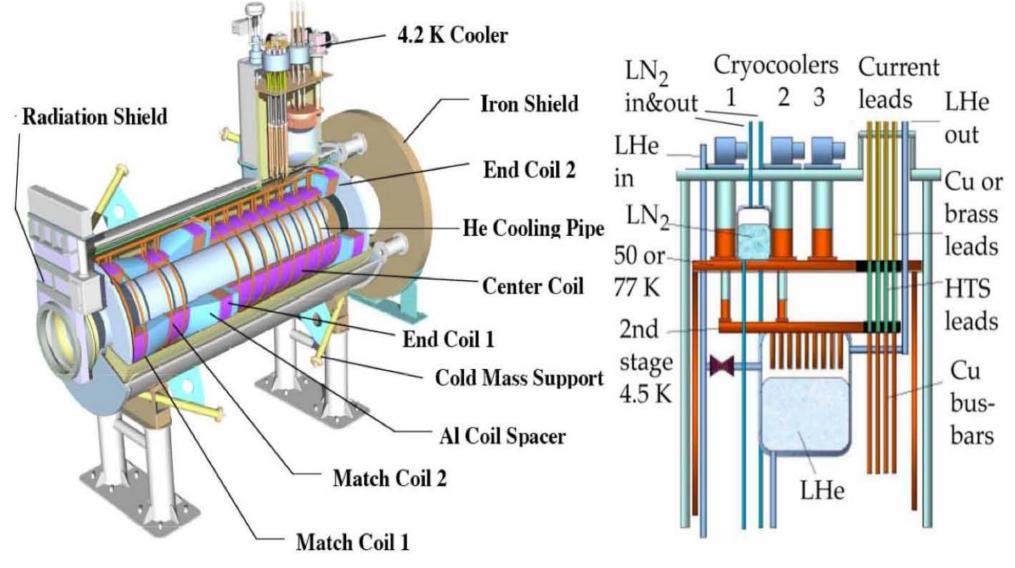
• 1st run ≈end May; 2nd run Sept. or Oct.

**Tracker Solenoid Design** 

(Genoa / LBNL / Oxford)

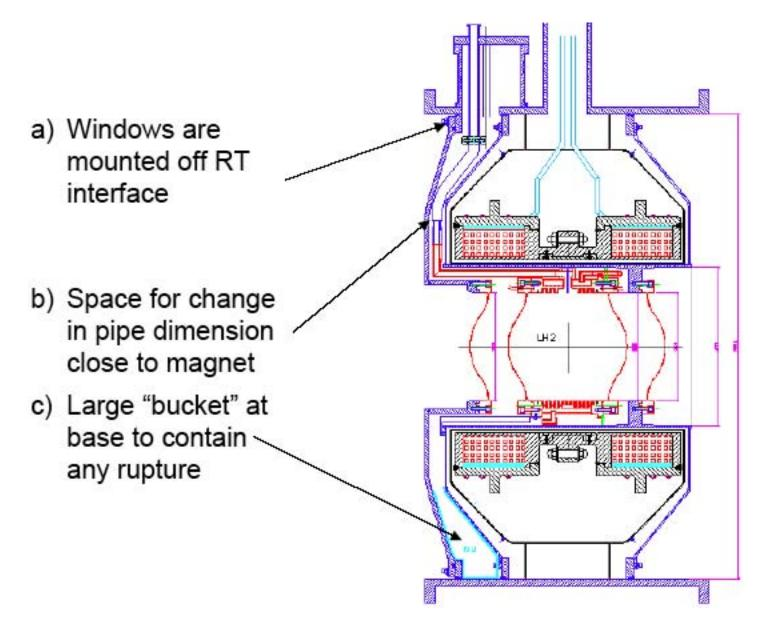
• Cutaway 3D rendering:

• Turret detail:

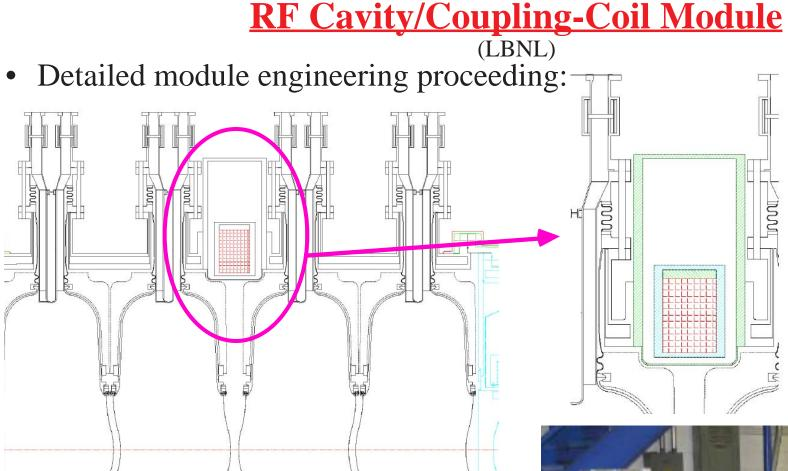


#### **Absorber/Focus-Coil Module Engineering**

(IIT / KEK / LBNL / NIU / Oxford)

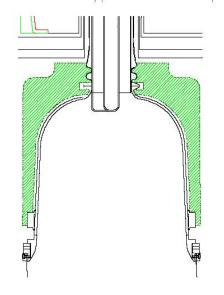


• Internal safety review passed 12/03




Revised coil design much narrower than previously

allows normal coupler geometry and increases interior clearance for tuners



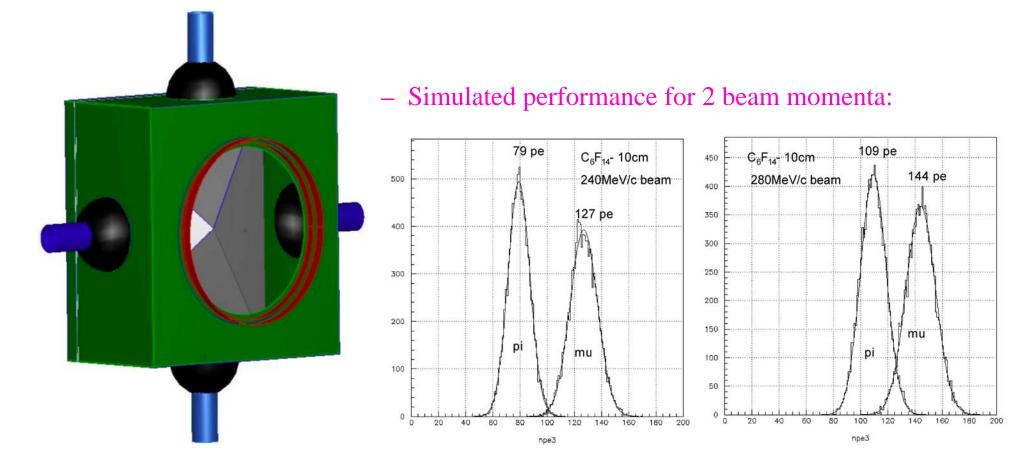
Tuner design verified by FEA

> Prototype now \_\_\_\_ under low-power test at JLab



#### Upstream Cherenkov Detector (UMiss)

• Concept: liquid radiator w/ mirrors focusing Cherenkov light on PMTs



- Approach looks workable
- Optimization studies in progress...

# **US MICE Funding:**

- Funds currently available:
  - DOE: \$300k/y for 3 years starting in FY05
  - NSF: \$100k/y for 3 years starting in FY05
  - DOE/MC: variable year by year depending on other commitments (see Zisman R&D talk)
- Additional funds requested from NSF:
  - MRI proposal (DMK, PI): \$2M over 2 years for 1st tracking solenoid and US tracker contributions
  - University Consortium proposal (G. Hanson, PI): \$3.5M requested over 3 years for muon-cooling R&D and MICE
- MICE US plan must be understood in context of MC 5-year R&D plan

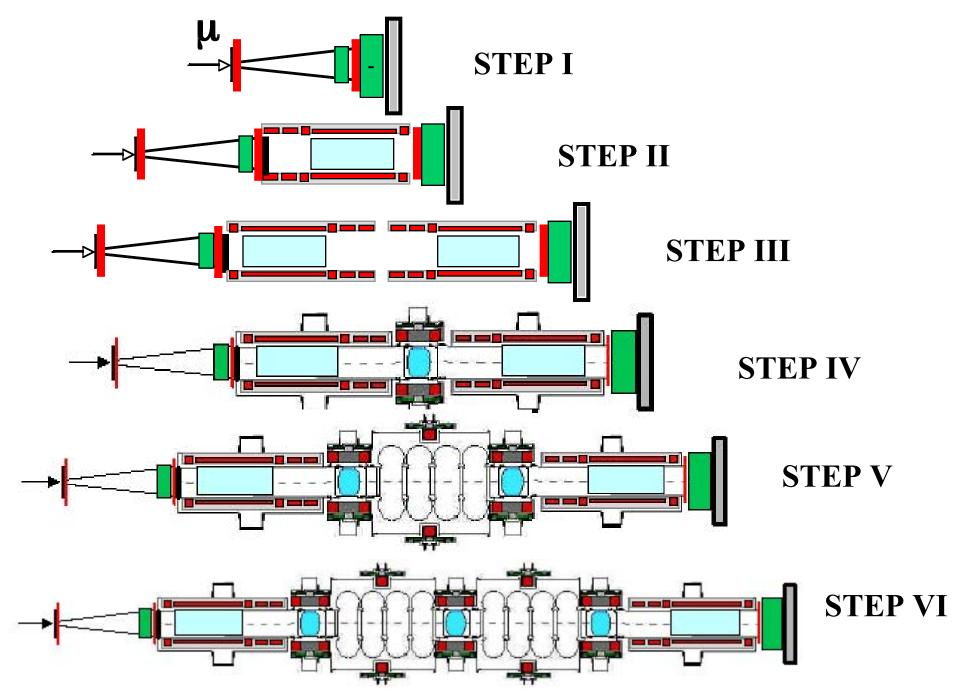
 $\rightarrow$  see Zisman's talk tomorrow for the details

# Summary

- MICE is now approved and Phase 1 is funded
- Progressing well technically
- Some US MICE funding in place, more requested
- US has played a major role
- On track to exploit first beam in 2007

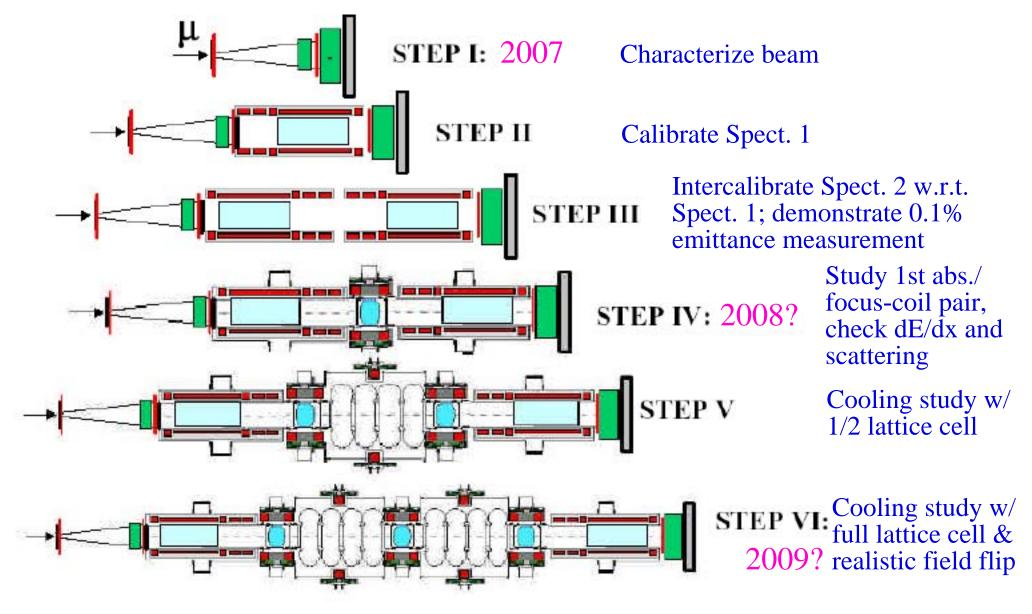
## **BACKUP SLIDES**

## **Avatars of MICE**



# **Avatars of MICE**

• Measurement precision relies crucially on precise calibration & thorough study of systematics:



#### **Participating Institutes:**

Louvain La Neuve **INFN Bari INFN** Legnaro **INFN** Padova **INFN Roma I INFN Roma III NIKHEF** CERN Paul Scherrer Institute **KEK Brunel University** University of Glasgow Imperial College London University of Sheffield Argonne National Laboratory Fairfield University Illinois Institute of Technology Northern Illinois University University of California Los Angeles University of Chicago University of Iowa

**CEA** Saclay **INFN LNF Frascati INFN** Milano **INFN** Napoli **INFN Roma II INFN** Trieste **Budker Institute of Nuclear Physics ETH** Zurich University of Geneva Osaka University University of Edinburgh University of Liverpool University of Oxford Rutherford Appleton Laboratory **Brookhaven National Laboratory** Fermi National Accelerator Laboratory Lawrence Berkeley National Laboratory Thomas Jefferson Laboratory University of California, Riverside University of Illinois at Urbana-Champaign University of Mississippi

### **Comparison with Previous Proposed Equipment Costs**

(from 10/7/02 NSF proposal)

Table 3: Estimated MICE equipment-cost breakdown (in \$M) for a 23-MeV cooling experiment with 8 MW of RF power; additional costs (design, testing, installation, operations, inflation, and overhead) represent a comparable contribution. Also indicated for each item are U.S. equipment-cost contribution and other main contributor.

den nem ale elos equipment co								
	No.	Fixed	Unit	Item	U.S.	Other	Old	New
COOLING CELLS	needed	cost	cost	total	portion	contrib.		INEW
RF Cavities					10011-1110-1111 1		9 0	
4-cell 201-MHz cavity	2	0.38	1.16	2.70	2.70	L.	2	
RF Power		0		· · · · · · · · · · · · · · · · · · ·			RFCC tota	al:
4-MW supply (refurbish)	2		0.20	0.40	с. т.,	EU	6.5M	3.4M
Magnets		2 2						0.411
Focus pair	3	0.55	0.45	1.90	1	UK		
Coupling coil	2	0.90	0.90	2.70	2.70	-		
LH2 absorbers	3	0.50	0.20	1.10	0.15	Japan	A 	
H2 safety		0.30		0.30		UK		
Total for cooling section				9.10	5.55		Spectrom	eter
SPECTROMETERS							solenoids	
Solenoids	2	0.70	0.50	1.70		EU	2.0M	<b>2.0M</b>
Detectors							SciFi	
Fiber tracking		8		3.75	1.88	UK	readout:	0.6M
TOF				0.20	0.01	INFN		
Cherenkov				0.40	0.24	Louvain	2	
Total spectrometers				6.05	2.13			
Trigger + DAQ				0.50	0.01	INFN		
Refrigeration				0.90	-	UK	9 8	
SUBTOTAL				16.55	7.69		×	
Infrastr., extras(20%)				3.31	1.54	· · · · · · · · · · · · · · · · · · ·		
TOTAL COST	<			19.86	9.22		TOTAL:	≈ 6.0M

# **US MICE Budget**

• MICE-US major equipment needs:

	# needed	Est. cost (k\$)
RFCC modules	2	3,420
Tracker solenoids	2	2,000
Tracker electronics and SciFi prep	8k channels	625
TOTAL		6,045

- Also need operating funds (including several extended trips to UK)
- MICE plan must take account of other MC needs (e.g., Targetry experiment), and of the uncertainties of not-yet-funded proposals

 $\rightarrow$  see Zisman's talk tomorrow for the details